
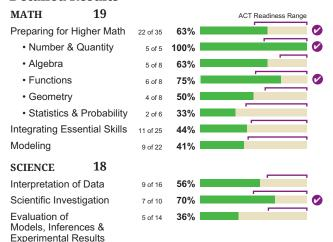
ANN C TAYLOR 7852 W 46TH ST APT 4 WHEAT RIDGE, CO 80033-0234

ACT ID: -54116290 **GRADUATION YEAR: 2020** DOB: AUGUST 22, 2001 GENDER: FEMALE

TEST DATE: APRIL 2019 HIGH SCHOOL CODE: 061-450 WHEAT RIDGE SR HIGH SCHOOL



Detailed Results



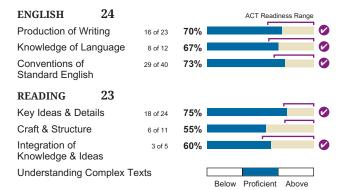
will likely be ready for first-year college courses in the

corresponding subject area. There is currently no Benchmark

ACT Composite Score: ACT math, science, English, and reading test scores and the Composite score range from 1 to 36. For each test, we converted the student's number of correct answers into a score within that range. The student's Composite score is the average of his or her scores on the four subjects rounded to the nearest whole number. If the student left any test completely blank, that score is reported as two dashes and no Composite score is computed.

STEM: Science, Technology, Engineering, and Math | ELA: English Language Arts

ACT Readiness Range: This range shows where a student who has met the ACT College Readiness Benchmark on this subject test would typically perform.



Understanding Complex Texts: This indicator lets you know if the student is understanding the central meaning of complex texts at a level that is needed to succeed in college courses with higher reading demand.

8

WRITING	UO	
Ideas & Analysis		
Development & Su	ipport	

test scores, above and below the student's score

Organization

Language Use & Conventions

MIDITING

scored on a scale of 1 to 6 by two raters in each of the four writing domains. These domains represent essential skills and abilities that are necessary to meet the writing demands of college and career. The domain scores, ranging from 2 to 12, are a sum of the two raters' scores. The writing score is the average of the student's four domain scores rounded to the nearest whole number. To learn more about the writing score, visit www.act.org/the-act/writing-scores.

If the student took the writing test, the essay was



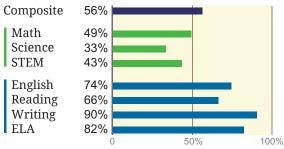
High School Report



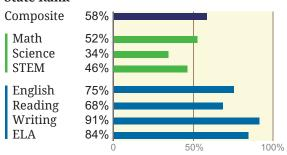
Ranking Results

The student's ranks tell you the approximate percentages of recent high school graduates in the US and your state who took the ACT® test and received scores that are the same as or lower than the student's scores. For example, a rank of 56 for the student's Composite score means 56% of students earned that Composite score or below.

US Rank

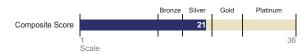


State Rank



Progress Toward the ACT National Career Readiness Certificate®

This indicator provides an estimate of the ACT National Career Readiness Certificate (ACT NCRC®) that students with this ACT Composite score are likely to obtain. The ACT NCRC is an assessment-based credential that documents foundational work skills important for job success across industries and occupations. Visit www.act.org/NCRC-indicator to learn more.



Students with this ACT Composite score are likely to obtain a Silver level on the

Dashes (-) indicate information was not provided or could not be calculated.



ANN C TAYLOR **GRADUATION YEAR: 2020** TEST DATE: APRIL 2019



High School Report

College Fit

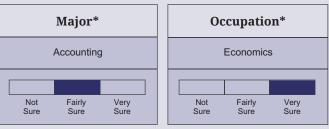
At the student's direction, scores from this test date are being reported to the colleges shown below. College planning information is provided for the choices listed when registered or tested. Check with colleges for recent changes in information. Note: GPA was calculated from the grades the student reported. For more information, see the ACT User Handbook at www.act.org/the-act/resources.

College Choices	Chance of "B" or Higher GPA based on Composite score and GPA	ACT Composite Scores of the middle 50% of current students	Average High School GPA of current students	Average High School Class Rank of current students	of Fire Students	entage st-Year Receiving cial Aid Merit
9521 UNIVERSITY OF OMEGA OMEGA, CO	61%	18-24	3.26	Majority in Top 50%	67%	20%
9059 ALPHA UNIVERSITY UNIVERSITY CENTER, IA	43%	1 36	3.38	Majority in Top 50%	85%	27%
8866 BETA COMMUNITY COLL CLARKSTON, CO	72%	16-21	2.85	Majority in Top 50%	58%	18%
8905 MAGNA COLLEGE MAGNA OH	56%	1 36	3.23	Majority in Top 50%	90%	35%
		1 36				
		1 36				
ANN C TAYLOR		: 21 Composite	3.29 GPA	Top 25% Class Rank		•

Educational and Occupational Plans

Interest Inventory Scores





Interest-Major Fit

			To learn more, visit www.act.org/college	
Low	Medium	High	[→] planning.	

Examples of Related Majors

Banking & Financial Support Services Anthropologist Business Administration/Mgmt, General Criminologist Finance Gerontologist Financial Planning & Services Historian Political Scientist Insurance Investments & Securities

Purchasing/Procurement/Contract Mgmt Entrepreneurship Urban Planner

Psychologist, Experimental Sociologist

Examples of

Related Occupations

Needs Help With*

Educational/Occupational Plans, Writing, Reading, Study Skills, Math

Remember that www.act.org/collegeplanning can help students focus on careers, majors, and colleges that are right for them. It's free!

* Information provided by the student. If major and occupation boxes are not shaded, data was incomplete.